Column & Fire Equipment Guidelines

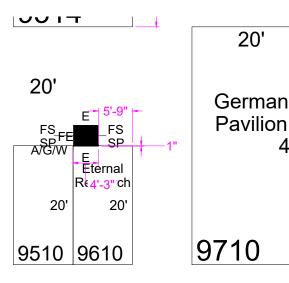
Booth 9606 HALL B

Please be aware of building support columns with fire equipment in or around your booth space. General booth guidelines can be found here:

https://www.namm.org/exhibit/thenammshow/important-guidelines/display-guidelines-rules-regulations

NOTE: Fire equipment must be visible and accessible at all times

10'
20'
30'
10'
30'
10'
9310



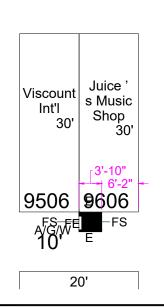


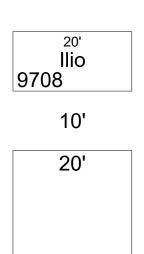
9910

10

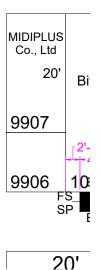
50'

Casio USA Inc.





40'



REFERENCE GUIDELINES (unless otherwise noted on map)

FS (Fire Strobe): ACC exhibit hall are 20' height; ACC lobbies are 6'7" height from the floor.

FE (Fire Extinguisher): Must remain visible, accessible and unobstructed

SP (Fire Speaker): 6"x6" & located at 9'9" height from the floor and shall be visible and unobstructed

FHC (Fire Hose Connection): Must remain visible, accessible and unobstructed FDR (Facility Door Release): Must not be blocked

ES (Exit Sign): Located 9'-7" height unless noted otherwise. Must remain visible

PLEASE NOTE:

- This diagram indicates the size and approximate position of the obstruction within the booth with measurements. This may vary slightly onsite once the floor has been marked
- All fire equipment on columns must remain visible and accessible at all times and fire hoses must be clear to the aisle.
- Fire alarm devices have a strobe and a speaker at two different heights on a column
- Materials may not be affixed to columns; damage will be billed back to the exhibitor by the Anaheim Convention Center.



Building Support Column

Exhibitors are free to brand & build around columns, as long as fire equipment is clear and nothing is adhered to the column or physical building.

Utility From Ceiling